2021 SNHPC Public Participation Survey

Tuesday, November 23, 2021

Where we left off...

Stakeholder Satisfaction Survey and Public Survey:

SNHPC staff will seek your input on satisfaction with outreach and engagement activities.



110

Total Responses

Date Created: Thursday, October 14, 2021

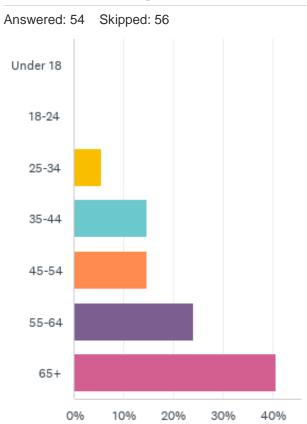


Southern NH **Planning** SNHPC Commission



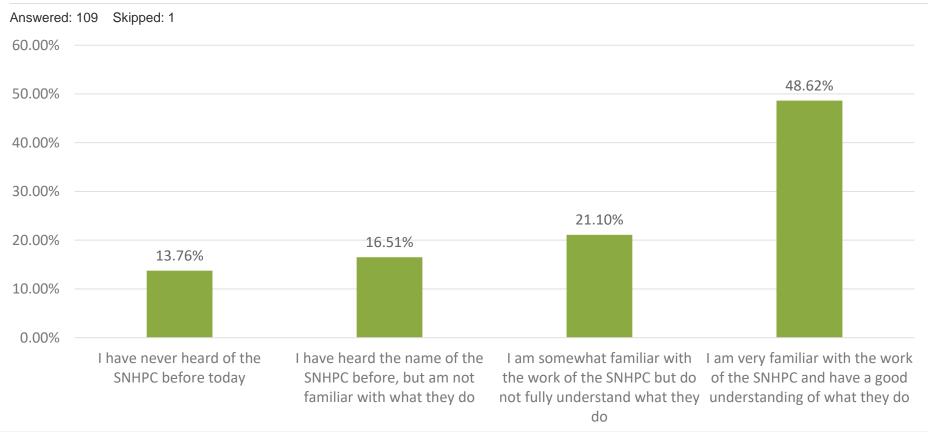
Public Participation Survey

Response Age

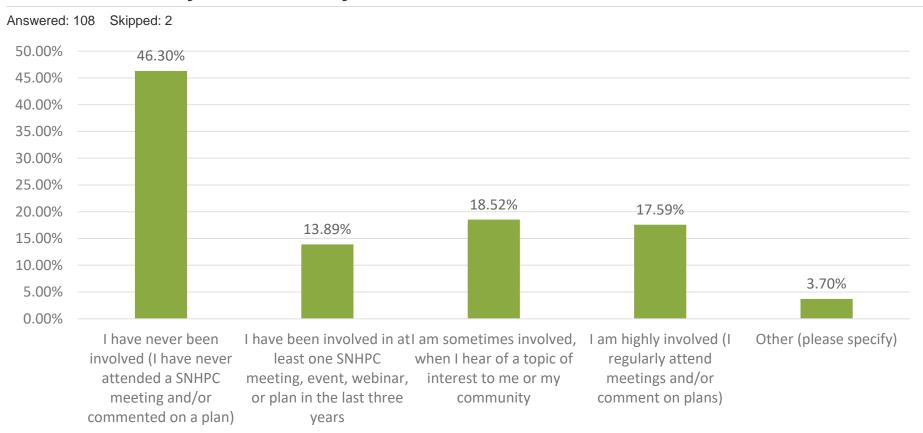




Q1: How familiar you with the Southern NH Planning Commission (SNHPC)?

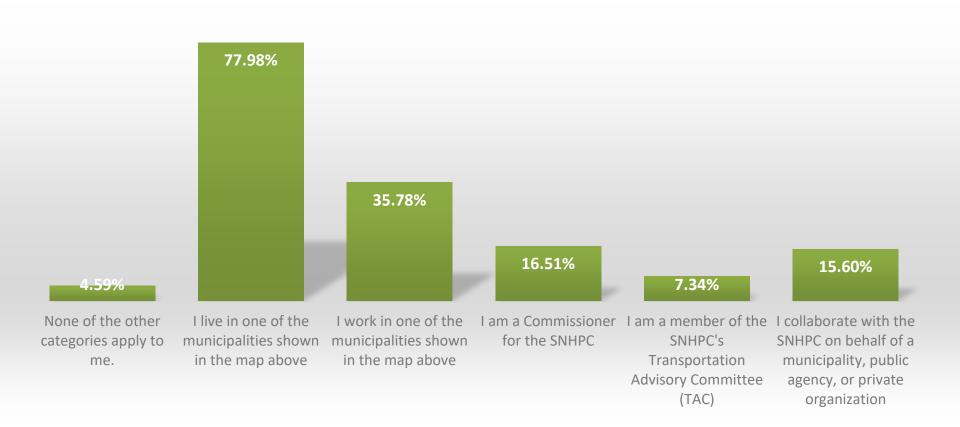


Q2: How would you describe your current involvement with the SNHPC?



Q3: Which of the following best describes you? (Check all that apply)

Answered: 109 Skipped: 1



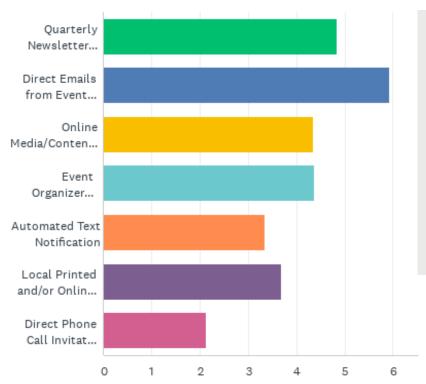
Q4: Which of the following present a barrier to your involvement with the SNHPC? (Select all that apply)

Answered: 104 Skipped: 6

| Answer Choices | Respoi | nses |
|---|----------|------|
| I have no interest in becoming involved with SNHPC or any transportation related discussions. | 9.62% | 10 |
| I don't know how to participate in meetings/events, or provide comments on plans | 25.96% | 27 |
| Meeting locations or times are not convenient | 7.69% | 8 |
| Lack of time to fully understand the topics discussed | 8.65% | 9 |
| Lack of information to make informed comments | 10.58% | 11 |
| A sense that my input/participation will not matter or be taken seriously | 13.46% | 14 |
| The transportation topics I am interested in are not addressed by the SNHPC | 1.92% | 2 |
| Hearing or visual impairments | 0.00% | 0 |
| Language / translation concerns | 0.00% | 0 |
| Due to the Pandemic, I am avoiding in-person activities | 14.42% | 15 |
| I have not experienced any barriers to participation | 30.77% | 32 |
| Are there other reasons that keep you from becoming involved? (please specify) | 10.58% | 11 |
| | Answered | 104 |
| | Skipped | 6 |

Q5: Please rank your preference for receiving information about upcoming meetings and/or events. (Rank your highest preference as "1")

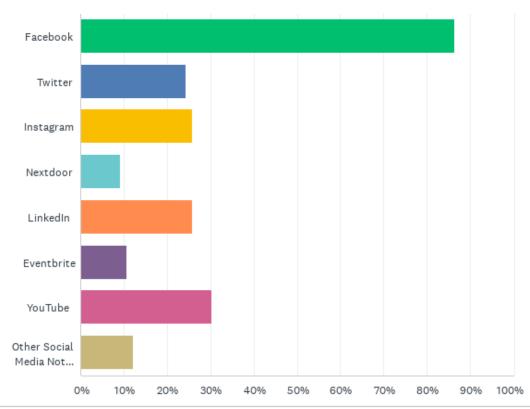
Answered: 71 Skipped: 39



| Scored Answers | | |
|--|-------|-------|
| | Total | Score |
| Quarterly Newsletter Emails | 64 | 4.83 |
| Direct Emails from Event Organizers | 62 | 5.92 |
| Online Media/Content Platforms | 64 | 4.34 |
| Event Organizer Website | 63 | 4.38 |
| Automated Text Notification | 63 | 3.35 |
| Local Printed and/or Online News Outlets | 62 | 3.69 |
| Direct Phone Call Invitation / Reminder | 64 | 2.13 |
| | | |

Q6: Which online media/content platforms do you regularly use? (Select all that apply)





Q7: Have you ever participated in any of the following SNHPC hosted meetings, events, or webinars? (Check all that apply)

| Answered: 69 Skipp | pped: 41 | | |
|--------------------|--|--------|----|
| | None of the above | 37.68% | 26 |
| | Policy Committee Meetings (Commission Meetings) | 28.99% | 20 |
| | Transportation Advisory Committee (TAC) Meetings | 26.09% | 18 |
| | RPC Legislative Day (at the NH State House) | 8.70% | 6 |
| | A Scenic Byway Council Meeting | 10.14% | 7 |
| | A SNHPC Table at a Local Event (Old Home Days) | 5.80% | 4 |
| А | Pop-up Planning Event (SNHPC aided Parklet Demonstrations) | 7.25% | 5 |
| | SNHPC Age-Friendly Transportation Events | 13.04% | 9 |
| A Manches | ster Transit-Oriented Development Meeting, Event, or Webinar | 14.49% | 10 |
| | A SNHPC Vulnerability Assessment Meeting or Presentation | 8.70% | 6 |
| | Regional Coordinating Council (RCC) Meetings | 7.25% | 5 |
| | Bike Count Day or Bike to Work Day Events (Manchester) | 10.14% | 7 |
| | Manchester Connects or Millyard Mobility Meetings | 5.80% | 4 |
| | Any other SNHPC hosted meeting? (please specify) | 10.14% | 7 |

Q8: What changes, if any, can the SNHPC make to improve the meeting/event experience?

Answered: 36 Skipped: 74



Southern NH Planning Commission



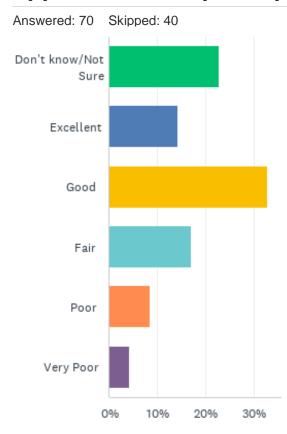


Q9: Are you familiar with or have you ever provided comments on any of the following SNHPC plans? (Check all that apply)

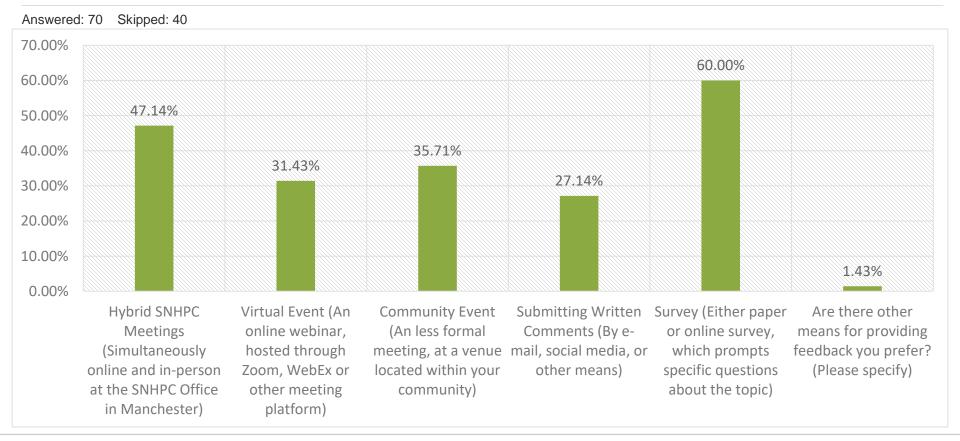
Answered: 50 Skipped: 60

| Answer Choices | Responses | |
|--|-----------|----|
| Congestion Management Process (CMP) | 18.00% | 9 |
| Intelligent Transportation Systems (ITS) Architecture | 14.00% | 7 |
| Manchester Connects Action Kits | 4.00% | 2 |
| Manchester Transit-Oriented Development (TOD) Plan | 38.00% | 19 |
| Public Participation Plan (PPP) | 20.00% | 10 |
| Scenic Byways Plan (Apple Way, Gen. John Stark Byway, Robert | | |
| Frost-Old Stagecoach Byway, or Upper Lamprey Byway) | 32.00% | 16 |
| Southern/Central New Hampshire Regional Trails Plan | 54.00% | 27 |
| SNHPC Metropolitan Transportation Plan | | |
| (aka the Long-Range Transportation Plan) | 40.00% | 20 |
| SNHPC Prospectus | 6.00% | 3 |
| SNHPC Transportation Improvement Program (TIP) | 36.00% | 18 |
| SNHPC Complete Streets Toolkit | 28.00% | 14 |
| Unified Planning Work Program (UPWP) | 10.00% | 5 |
| Other Plan Not Listed (please specify) | 18.00% | 9 |
| | | |

Q10: How would you rate SNHPC's performance of informing people of opportunities to participate in transportation planning?



Q11: What are your preferred methods for giving feedback on SNHPC plans and/or activities?



Q12: Please share your suggestions, if any, on how the SNHPC can improve the feedback process for its plans and/or transportation planning activities?

Answered: 36 Skipped: 74



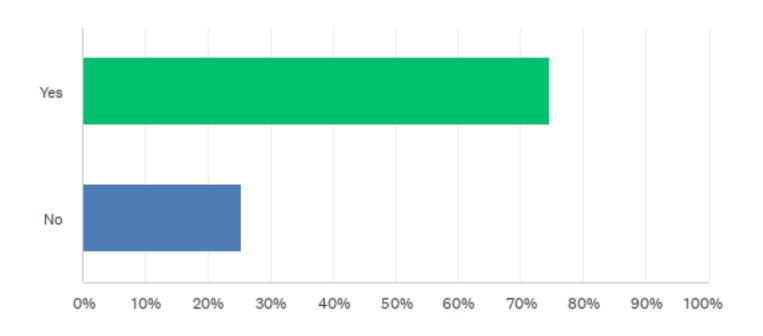
Southern NH Planning Commission





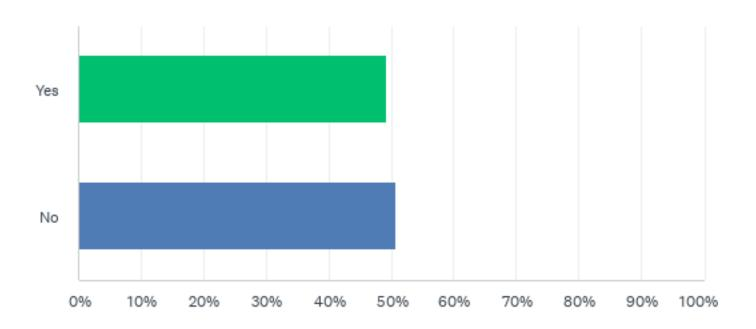
Q13: Would you or your organization consider informing others of upcoming meetings/events for certain topics?

Answered: 67 Skipped: 43



Q14: Do you currently receive the SNHPC's Quarterly Newsletter and Media Blast emails?

Answered: 69 Skipped: 41



Survey Participation

Seeking Input from All Commissioners & TAC Members

Survey Ends December 14th

