





2023 PREVIEW

The SNHPC Traffic Counting Program


TAC 4/20/23

2023 FIELD TEAM









Anthony Summers (begins 5/1) Andrew Lawpaugh (begins 5/22)



Class I Motorcycles

Class 2 Passenger cars

Class 3 Four tire, single unit

Class 4 Buses


Class 5 Two axle, six tire, single unit

Class 6 Three axle, single unit

TYPES OF COUNTS

Volume only (1 tube)
Directional (2 tubes)
Class (2 knotted tubes)



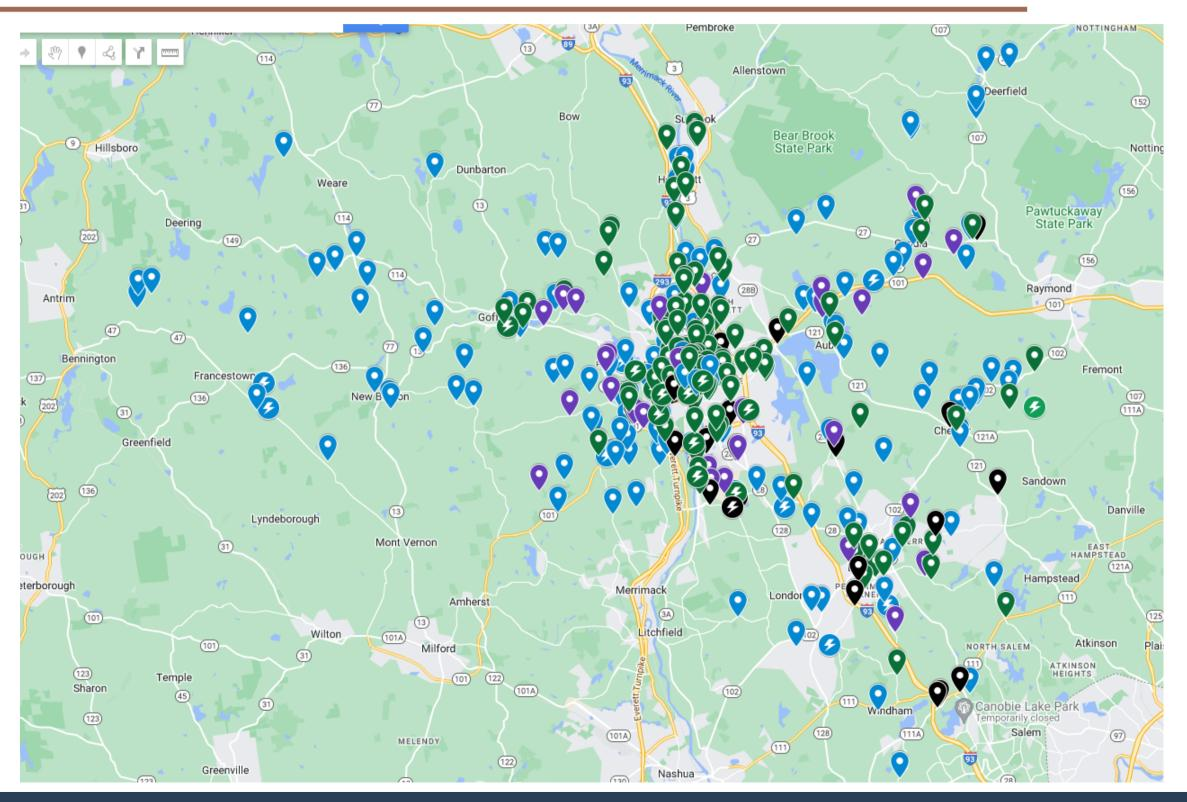


SEASON AT-A-GLANCE

- 365 locations in all 14 communities
- 31 weeks (Apr-Nov)
- 15-20 counts per week
- Dry run 4/3, first full week 4/10



BREAKDOWN BY TOWN

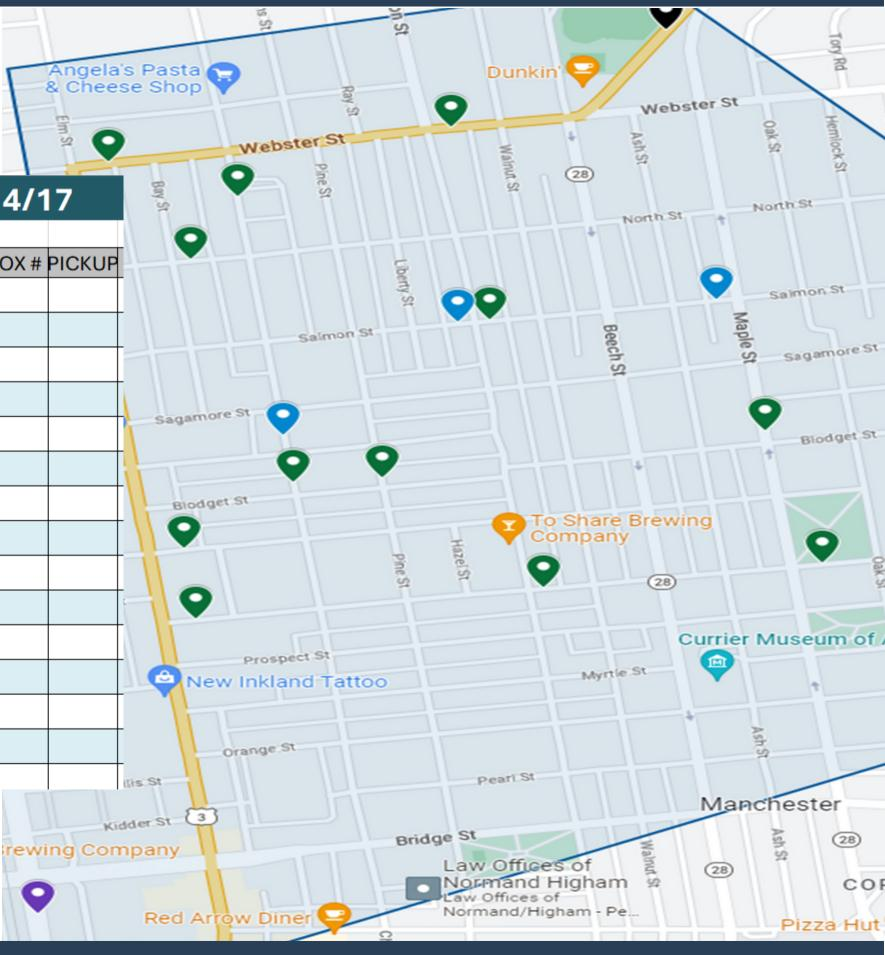






	NUIDOT		TOTAL
	NHDOT	SNHPC	TOTAL
Manchester	108	34	142
Bedford	12	24	36
Derry	18	9	27
Goffstown	14	10	24
Hooksett	12	11	23
Auburn	10	11	21
Londonderry	10	10	20
Chester	6	13	19
Candia	7	10	17
New Boston	0	10	10
Windham	4	3	7
Francestown	0	7	7
Weare	0	6	6
Deerfield	0	6	6
	201	164	365

WEEKLY SET LISTS



WEEK 1: MONDAY 4/10 - MONDAY 4/17

	MUNI	CounterID	LOCATION	~AADT	SETUP	BOX #	PICKUP
1	MANCHESTER	822851955010	CANAL ST NORTH OF SPRING ST (NB-SB)	9,100			
2	MANCHESTER	822851720000	N COMMERCIAL ST NORTH OF ARMS ST	4,300			
3	MANCHESTER	822851780000	UNION ST NORTH OF ORANGE ST	4,400			
4	MANCHESTER	822851820000	HARRISON ST EAST OF UNION ST	1,100			
5	MANCHESTER	822851830000	HARRISON ST EAST OF MAPLE ST	700			
6	MANCHESTER	285510	BROOK ST WEST OF MAPLE ST	900			
7	MANCHESTER	822851850000	MAPLE ST SOUTH OF LODGE ST	4,000			
8	MANCHESTER	285940	SALMON ST WEST OF MAPLE ST	1,600			
9	MANCHESTER	822851910000	SALMON ST EAST OF OAK ST	900			
0	MANCHESTER	822850995010	HOOKSETT RD NORTH OF WEBSTER ST	11,400			
1	MANCHESTER	822852200000	WEBSTER ST EAST OF UNION ST	12,400			
2	MANCHESTER	285974	SALMON ST WEST OF UNION ST	2,400			
3	MANCHESTER	812851900000	SALMON ST EAST OF UNION ST	2,200			
4	MANCHESTER	822851860000	UNION ST NORTH OF BLODGET ST	3,700			
5	MANCHESTER	285578	BROOK ST WEST OF PINE ST	1.700			

• AADT(Annual Average Daily Traffic) = the average 24-hour traffic volume at a given location over a full 365 days/year.

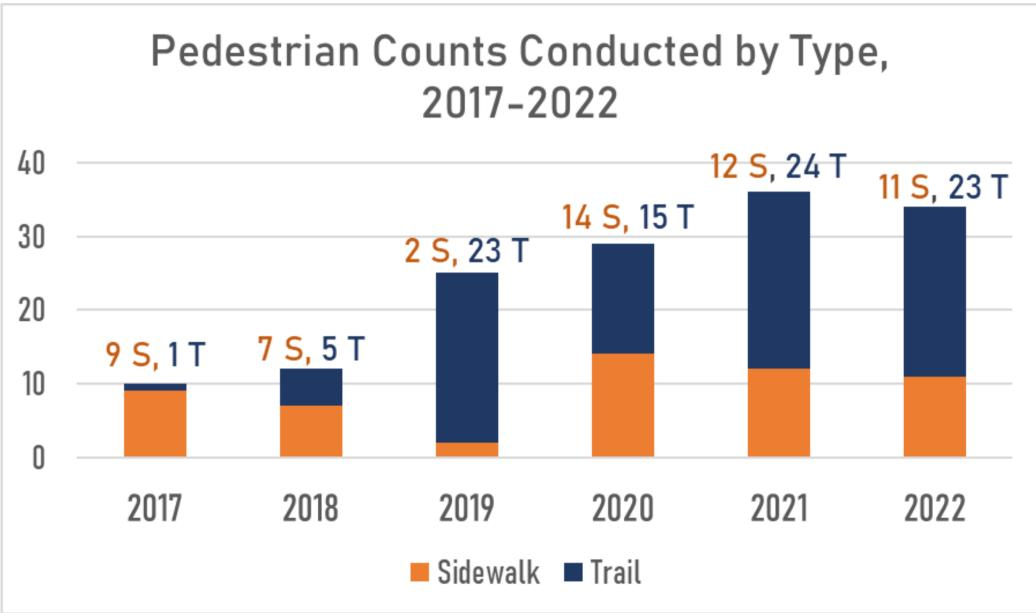
TRAFFIC COUNTING RESOURCES

- State & regional databases
- NHDOT interactive map
 - nhdot.public.ms2soft.com/tcds/tsearch.asp?
 loc=Nhdot&mod=TCDS
- <u>SNHPC interactive map</u>
 - www.snhpc.org/transportation/trafficcounts/pages/traffic-count-web-map
- Municipal requests
 - o ahlasny@snhpc.org
 - o dtilton@snhpc.org

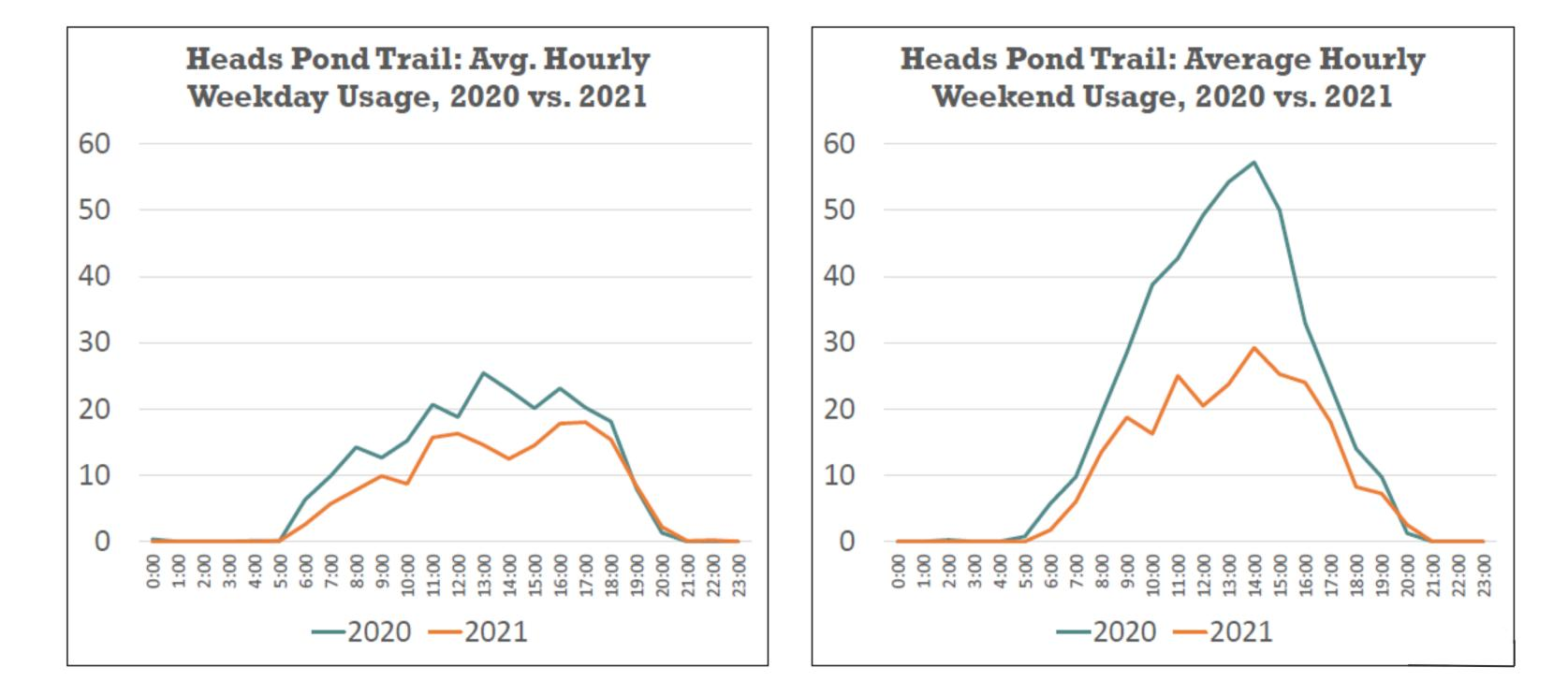


BIKE-PED COUNTING

- Began in 2017
- 4 infrared counters
 - Old 2 long-term
 - O 2 temporary installations
- 65+ total locations
- 20 high priority (1x/yr)



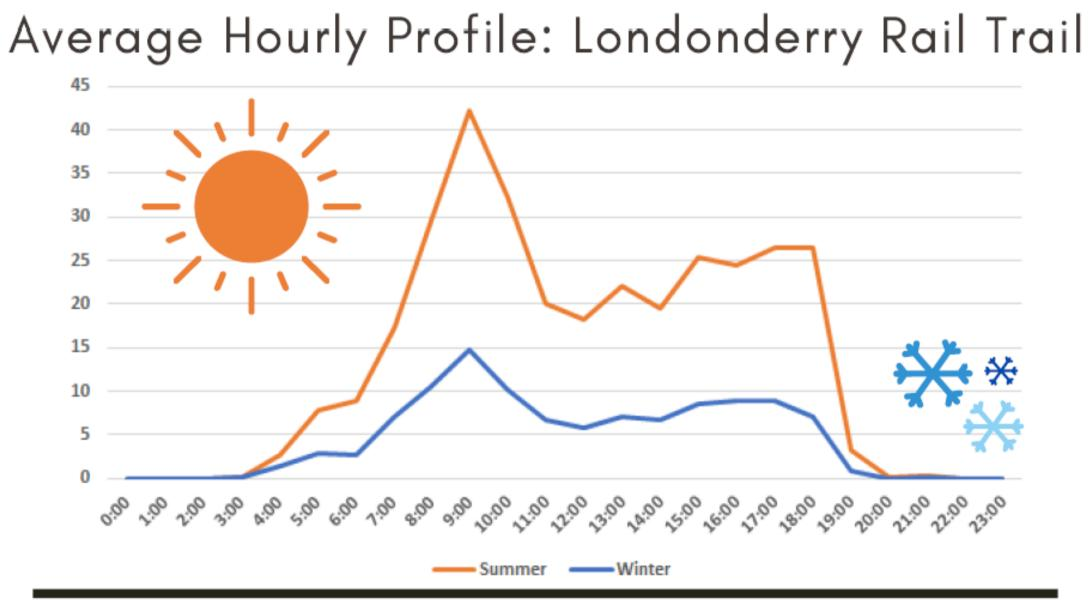
WEEKDAY VS. WEEKEND PATTERNS





SEASONAL COMPARISON

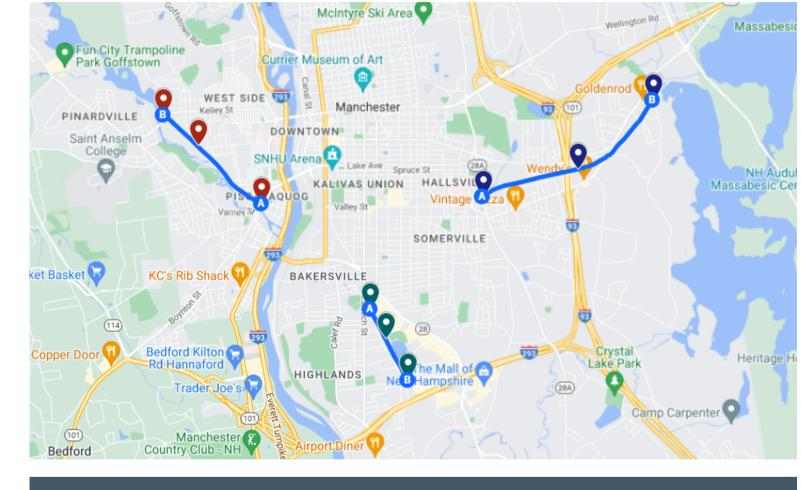






MANCHESTER TRAIL STUDY (PART II)

- April 27-June 8, 2023
- 3 locations on each of 3 trails
 - Piscataquog
 - Rockingham
 - South Manchester
- 2 week-duration counts



7.173

Total Traffic for the Period Analyzed

Total Hourly Average

11.2

15.7

377.5

Daily Average

Hourly average between 6am and 6pm

MOVING FORWARD

- Discussing team member roles
 - Field duty (download/transfer counters)
 - Process/analyze data
 - Visualize/share w/stakeholders

	-	I	
Mar 30-Apr 26	Heads Pond Trail (Hooksett)	Dow St @ Canal St ped crossing	
Apr 26-May 11	Piscataquog RT (2-3 locations)		
May 11-25	Rockingham RT (2-3 locations)		
May 25-Jun 8	South Manchester RT (2-3 locations)		Long-Term
Jun 8-29	New Boston RT @ Lang Station	Dorrs Pond Trail (north side)	Windham
Jun 29-Jul 20	Goffstown RT @ Moose Club Park	Heritage Trail behind Stadium	Windham
July 20-Aug 10	Windham RT @ Derry TL	Hanover St @ C of C	
Aug 10-31	Derry RT near Hood Park	Derry RT @ Bowers Rd	
Aug 31-Sep 21	Elm St @ Veterans Park (car show	**Manchester Cedar Swamp**	
Sep 21-Oct 12	Elm St @ Harrison St	West Auburn St W of Elm St	
Oct 12-Nov 2	Bedford HT @ Moores Crossing Ro	Molly Stark Bridge, Stark Park Trails	

n Location #1: RT @ Depot

Long-Term Location #2: Londonderry RT

QUESTIONS?



